# **Responses of Fungi to Modified Atmospheres**

Ailsa D. Hocking\*

#### Abstract

The use of controlled atmospheres (CA) for insect control in the bulk storage of grains can have the added benefit of controlling mould growth and mycotoxin production. Mould deterioration accounts for significant losses in stored grains, particularly in tropical countries where the temperature and relative humidity are high. The problem is exacerbated where grains are inadequately dried before entering storage.

Atmospheres high in CO<sub>2</sub> are more effective in controlling fungal growth than those which exclude O<sub>2</sub> by replacement with nitrogen. Although most fungi require some oxygen for growth, many spoilage species are efficient scavengers and are capable of near normal growth in O<sub>2</sub> concentrations of <1%. Atmospheres containing about 20% CO<sub>2</sub> generally inhibit mould growth, but >80% CO<sub>2</sub> may be required to prevent fungal deterioration of high moisture commodities. Some *Fusarium, Aspergillus,* and *Mucor* species are particularly tolerant of high levels of CO<sub>2</sub> Mycotoxin production is more sensitive than fungal growth to low O<sub>2</sub> and high CO<sub>2</sub>. Concentrations of CO<sub>2</sub> between 20 and 60% have been demonstrated to prevent or significantly reduce mycotoxin production by some *Fusarium, Aspergillus,* and *Penicillium* species. Reduction of O<sub>2</sub> content is less effective in preventing mycotoxin formation.

MEDIUM to long term storage of grains in tropical regions presents many problems, as grain is frequently stored at a higher moisture content than is desirable, and invasion pressure from insects is often high. Both these factors will also encourage mould growth, and postharvest losses in stored grains due to insects and other pests, and fungal spoilage are considerable.

The introduction of controlled atmosphere storage of commodities for insect control also offers considerable scope for control of fungal deterioration. However, many storage fungi are capable of growth in low partial pressures of oxygen, and reduction of available oxygen is often not sufficient to prevent moulding, particularly of high moisture grains. Elevated levels of  $CO_2$  are more inhibitory to mould growth, but other factors, such as temperature and moisture content, will affect the degree of inhibition exerted by controlled atmospheres.

# Effect of Controlled Atmospheres on Mycoflora of Stored Commodities

Investigations into the effects of reduced  $O_2$ and increased  $CO_2$  on moulds in stored commodities date back at least to the early 1950s, when hermetic storage of grains was proposed as a new technology (Vayssiére 1948). The earliest studies were undertaken with maize (Bottomley et al. 1950) and wheat (Peterson et al. 1956) and dealt mainly with spoilage by storage fungi. Studies undertaken after the mid 1960s were more concerned with the proliferation of mycotoxigenic fungi, and the effects of controlled atmospheres on mycotoxin production.

#### Maize

Storage of high moisture content maize presents a significant problem in many parts of the world, including the USA. Bottomley et al. (1950) investigated the effects of reduced

<sup>\*</sup>Food Research Laboratory, CSIRO Division of Food Processing, P.O. Box 52, North Ryde, NSW 2113, Australia.

oxygen on maize stored at relative humidities petween 75 and 100%, and temperatures from 25 to 45°C, but their storage period was only 12 lays. They found that mould growth was significantly reduced but not prevented by storage in an atmosphere of 0.1% O2 and 21% CO2 Different moulds predominated depending on the storage conditions. At 80% relative humidity, Penicillium species were dominant at 25°C, Aspergillus flavus at 30°C, and Eurotium species at 35°C (Table 1). Mould growth was ess at 40 and 45°C, but Mucor was predominant at 45°C, especially when the oxygen concentration was 5% or less. In maize at 90% ERH or higher, Candida species proliferated in the 0.1% O2 and 21% CO2 atmosphere at 25°C, but not at higher temperatures.

Wilson et al. (1975) investigated the effects of modified atmospheres on the survival of the toxigenic moulds A. flavus and Fusarium moniliforme in freshly harvested high moisture maize (moisture content 29.4%) and maize rewetted to 19.6% moisture. The maize was inoculated with A. flavus and exposed to atmospheres of air, N2 (99.7%, balance O2), CO<sub>2</sub> (61.7%) and low O<sub>2</sub> (8.7%), and a CA mixture of 13.5% CO2, 0.5% O2 and 84.8% N2. In the freshly harvested maize, A. flavus levels increased in the air control to 90% kernel infection after 2 weeks, but with the other treatments kernel infection rate was only 5-18% after 4 weeks (Fig. 1). F. moniliforme was recovered from 21% of the kernels initially, but subsamples exposed to modified in atmospheres for four weeks, then held for 1 week in air, was present in 100% of kernels

Table 1. Predominant mycoflora in maize stored for 12 days at 80% ERH in 20% CO, and 0.1% O2. Data of Bottomley et al. (1950).

Cemperature (°C)	Species (%)		
25	and a second	55) 45)	
30	A. flavus	90)	
35		50) 50)	
-40		70) 25)	
45	Penicillium (	25) 50) 15)	

from all three treatments. The CO2 + low O2 sample developed an unpleasant odour, and was visibly overgrown with an unidentified yeast. In the rewetted maize, A. flavus did not decrease in any of the treatments, and increased in the N<sub>2</sub> and CA treatments. The incidence of F. moniliforme increased from 67% to near 90% in all treatments. The incidence of other fungi (Penicillium, Eurotium, other Aspergillus species, Rhizopus and Mucor) was low, and did not increase during modified atmosphere storage.

In a longer term experiment, Wilson et al. (1977) used maize with a moisture content of 18.8% for a storage trial in an atmosphere of 14-15% CO2 and 0.5-1.0% O2. Maize stored for 35 and 109 days in this atmosphere was tested for aflatoxins and the presence of A. flavus and F. moniliforme. No aflatoxin was detected after 35 or 109 days, whereas a control sample stored in air contained 472 µg/kg total aflatoxins. A significant proportion of the kernels contained A. flavus (30-47%) and F. moniliforme (35-47%), after both storage periods, and 27% of kernels contained a Penicillium species after 109 days storage. The

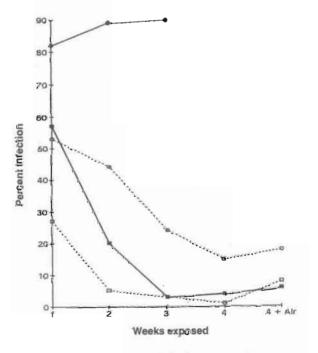


Fig. 1. Effects of modified atmospheres on Aspergillus flavus infection of inoculated highmoisture maize. Data of Wilson et al. (1975).

- (•) Air (0.03% CO<sub>2</sub>, 21% O<sub>2</sub>, 78% N<sub>2</sub>)
- (O) CO<sub>2</sub> + low O<sub>2</sub> (61.7% CO<sub>2</sub>, 8.7% O<sub>2</sub>, 29.6% N<sub>2</sub>)
- (■) N<sub>2</sub> (99.7% N<sub>2</sub>, 0.3% O<sub>2</sub>) (□) CA (13.5% CO<sub>2</sub>, 0.5% O<sub>2</sub>, 84.8% N<sub>2</sub>)

maize was not assayed for *Fusarium* or *Penicillium* toxins.

Controlled atmosphere storage of high moisture maize in atmospheres containing <1%  $O_2$  could be used for temporary holding before drying, or, at lower temperatures, for longer-term storage, the main advantages being residue-free insect control and retardation of fungal growth. However, because most fungi are not killed by low  $O_2$  atmospheres, the safe storage period for high moisture maize is limited and the maize will deteriorate rapidly upon exposure to the normal atmosphere.

## Peanuts

Much attention has been paid to control of aflatoxin production in stored peanuts by use of controlled atmospheres, and this aspect will be addressed later in this paper. However, relatively little has been published on the mycoflora changes that occur in peanuts stored under controlled atmospheres over long periods.

The effects of CO<sub>2</sub> on growth and sporulation of A. flavus on high moisture peanuts were reported by Landers et al. (1967) and Sanders et al. (1968). Growth and sporulation were reduced with each 20% increase in CO2 from 20% to 80%, with no growth occurring in 100% CO2. Growth was much reduced in atmospheres of < 5% O2, and almost completely inhibited at < 1% O2. Concentrations of CO2 in excess of 20% were required before there was any inhibition of growth of A. flavus in high moisture peanuts. However, Jackson and Press (1967) reported that incidence of A. flavus at 27°C on shelled peanuts of 5.0% moisture content (m.c.) or unshelled peanuts at 7.5% m.c. was not reduced by storage in atmospheres containing 3% O2 or 82% CO2 in air compared with air storage over 12 months.

Wilson et al. (1985) used pilot scale experiments to determine if long-term storage of peanuts was practical in modified atmospheres with minimal deterioration due to mould spoilage, aflatoxin contamination and insect infestation, without use of refrigeration or pesticides. Two large bins of peanuts (1996 kg and 6451 kg) were stored in an atmosphere of approximately 60%  $CO_2$  (balance air), at a moisture content of 6–7% for one year.

The smaller (metal) bin experienced moisture migration due to condensation of water on or near the surface at night, the moisture content

of the peanuts at the top rose to 11.1% and they were visibly mouldy after 16 weeks. After this time, the atmosphere was recirculated, and rapidly equilibrated moisture contents throughout the bin. The most common species at the top of the bin were A. flavus, Eurotium species, and an unidentified white yeast, possibly a Candida species (Table 2). Other Aspergillus species (A. candidus, A. ochraceus and A. niger) were also recorded on 18% of kernels, while Rhizopus and Penicillium were less frequently isolated. The same species of fungi were isolated from kernels at the bottom of the bin, but in much lower numbers (Table 2). Despite the high incidence of A. flavus, no aflatoxins were detected.

In the second trial with the larger (fibre-glass) bin of peanuts, the atmosphere of 55–60% CO<sub>2</sub> was recirculated, and there was no moisture migration. The only major change observed in the mycoflora was a decrease in superficial *Penicillium* contamination for 64 to 16%. Aflatoxins were not detected during the 54 week trial.

## Wheat

The mycoflora of wheat differs from that of maize and oilseeds. Wheat is usually drier when harvested, and in general *A. flavus* and *F. moniliforme* cause fewer problems in this commodity.

Petersen et al. (1956) stored wheat of 18% m.c. for 16 days at 30°C under atmospheres with varying concentrations of oxygen and carbon dioxide. In 4.3%  $O_2$ , the mycoflora was dominated by *Eurotium* species (80%), with *Penicillium* species and *A. flavus* also present (10% each). When  $O_2$  was reduced to 2.3%,

**Table 2.** Fungal colonisation of peanut kernels stored at 7% m.c. in 50–60%  $CO_2$  in an outside bin at ambient temperatures for 12 months. Data of Wilson et al. (1985).

Species	Percent ke	Percent kernel invasion			
	Top of bin	Bottom of bir			
A. flavus	95	18			
A. candidus	5	1			
A. niger	9	20			
A. ochraceus	4	1			
Eurotium	87	21			
Penicillium 🕺	3	4			
Rhizopus	12	38			
Candida	100	11			

only *Eurotium* (67%) and *Penicillium* (33%) were present (Table 3). In 0.2%  $O_2$  only *Eurotium* species were detected, and their numbers were much reduced (Table 3). With gas mixtures containing 21%  $O_2$  and varying concentrations of  $CO_2$ , there was no significant change in numbers of fungi present in up to 18.6%  $CO_2$ . However, growth was almost completely inhibited by 50% and 79%  $CO_2$  (Fig. 2). *Eurotium* species were the most tolerant of elevated levels of  $CO_2$ 

Shejbal and Di Maggio (1976) and Di Maggio et al. (1976) stored wheat of 18% m.c. in pure nitrogen, and found that mould growth was inhibited, and fungi gradually decreased with time. After 30 weeks, there was an increase in *Aspergillus candidus*. After 54 weeks, the total mould count was 6 x 104/gram, a quite acceptable level for wheat. Under 0.2% O<sub>2</sub>, mould growth at 18-26°C on wheat of 17.4% m.c. was substantially inhibited in comparison with the air control. However, with both treatments, *A. candidus* eventually proliferated, reaching counts of  $6 \times 10^5$ /gram after 3 and about 20 weeks, respectively.

#### Rice

In a study on naturally contaminated rice, Richard-Molard et al. (1986) investigated the effects of oxygen deficiency on microflora of grain rewetted to 0.87 and 0.94  $a_w$  and stored for 2-4 months. They found that in the samples where the moisture content was low enough to prevent bacterial growth (0.87  $a_w$ ), most storage

Table 3. Effect of oxygen concentration on mould population and distribution in wheat stored for 16 days at 18% moisture and 30°C. Data of Peterson et al. (1956).

Oxygen (%)	Moulds/g	Species
0.2	7.0 × 103	Eurotium
2.3	$1.9 \times 105$	Penicillium
	$2.9 \times 105$	Eurotium
4.3	$1.0 \times 105$	Penicillium
	$8.0 \times 105$	Eurotium
	$1.0 \times 105$	A. flavus
8.0	$1.0 \times 105$	Penicillium
	$5.6 \times 105$	Eurotium
20.6	$6.8 \times 105$	Penicillium
	$3.9 \times 105$	Eurotium
	$5.6 \times 104$	A. flavus

fungi, including *Penicillium* and *Aspergillus* were inhibited by atmospheres of less than 1%  $O_2$ . However, yeasts (*Candida* spp.) and the yeast-like fungus *Aureobasidium pullulans* were able to develop, even with less than 0.5%  $O_2$ , and the higher the  $a_w$ , the more rapid the growth. In the complete absence of  $O_2$  (under 100%  $CO_2$  or  $N_2$ ), there was no fungal growth. At  $a_w$ , values higher than 0.90, lactic acid bacteria proliferated, and were not inhibited by any of the atmospheres studied.

# Effect of Gas Mixtures on Growth of Fungi

The two factors that need to be considered in preventing fungal growth in controlled atmospheres are (1) the minimum amount of oxygen required for fungal growth and (2) the inhibitory effects of high levels of  $CO_2$ . Atmospheres high in nitrogen are only effective because of their low  $O_2$  content, as nitrogen itself has no inhibitory effects.

#### Oxygen Requirements

Many fungi are able to grow in the presence of very small amounts of oxygen (Miller and Golding 1949; Follstad 1966; Wells and Uota 1970; Walsh 1972; Yanai et al. 1980; Gibb and Walsh 1980; Magan and Lacey 1984). Anaerobic growth has also been reported for several fungi, for example, *Fusarium oxysporum* (Gunner and Alexander 1964) and some species of *Mucorales* that are used as starter cultures for

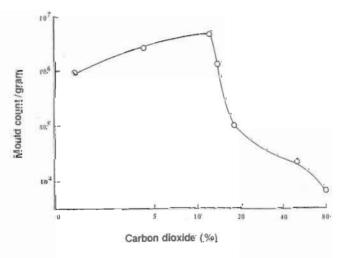


Fig. 2. Effect of CO<sub>2</sub> tension on mould count in wheat incubated 20 days at 30°C and 18% moisture. All gas mixtures contained 21% O<sub>2</sub>. Data of Peterson et al. (1956).

food fermentations in Asia (Hesseltine et al. 1985). Tabak and Cook (1968) reported 'good to very good' growth of a range of species under 100% nitrogen. The strongest growth was Geotrichum candidum, exhibited by 2 yeast-like fungus, Mucor heimalis, Fusarium oxysporum, and F. solani. However, 'good' growth was observed in Aspergillus niger, A. fumigatus, Penicillium aurantiogriseum, and P. brevicompactum, and the black yeast-like fungus Aureobasidium pullulans. Such anaerobic growth can take place only if a number of growth factors (vitamins, oxygen donors in the form of higher oxidation states of certain elements) are supplied.

What is perhaps more relevant to CA storage of commodities, is the ability of many common field and storage fungi to grow in atmospheres containing <1% O<sub>2</sub> (Fig. 3). Of the field fungi present on grains at harvest, e.g. *Fusarium* species, *Alternaria*, other dematiaceous hyphomycetes, Rhizopus, yeasts, etc., some grow very well in low levels of oxygen. Fusarium moniliforme, F. oxysporum, F. culmorum, and F. solani all grow strongly in atmospheres containing 1.0% to 0.1% O2 or even less (Gunner and Alexander 1964; Tabak and Cook 1968; Walsh 1972; Gibb and Walsh 1980; Magan and Lacey 1984), provided that other growth conditions such as temperature and water activity are favourable. Some Rhizopus and Mucor species can also grow at low oxygen tensions (Wells and Uota 1970; Gibb and Walsh 1980; Yanai et al. 1980) or even anaerobically (Hesseltine et al. 1985), and can proliferate in high moisture commodities atmospheres low oxygen stored under (Bottomley et al. 1950; Wilson et al. 1975). Other field fungi such as Alternaria and Cladosporium herbarum are more sensitive to reduced oxygen tensions (Magan and Lacey, 1984) and gradually die out during storage.

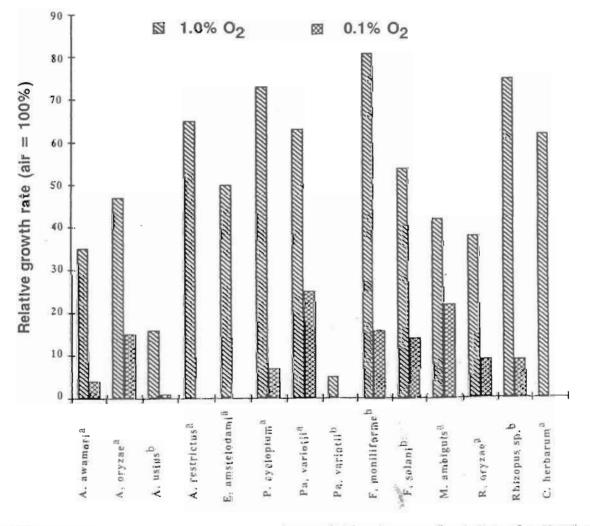


Fig. 3. Effects of reduced O<sub>2</sub> tensions on growth of some field and storage fungi. Data of a. Yanai et al. (1980); and b. Gibb and Walsh (1980).

Storage fungi such as *Penicillium* and *Aspergillus* species are generally more sensitive to low levels of  $O_2$  than the more tolerant field fungi. With the exception of *P. roquefortii*, the growth rates of most *Penicillium* species are reduced by more than 50% in atmospheres of 1%  $O_2$  or less (Yanai et al. 1980; Magan and Lacey 1984). Of the *Aspergillus* species, *A. candidus* is the most tolerant of reduced  $O_2$  conditions (Magan and Lacey 1984) and thus can proliferate in CA stored wheat (Shebjal and Di Maggio 1976; Di Maggio et al. 1976). Some *Eurotium* species are also reasonably tolerant of low  $O_2$  levels (Petersen et al. 1956; Yanai et al. 1980).

In our laboratory, studies on a number of spoilage fungi isolated from low  $O_2$  environments have shown that most are inhibited only slightly when grown in nitrogen atmospheres, with 0–1.0%  $O_2$  (Fig. 4). Isolates of *Penicillium corylophilum* and *P. glabrum* from vacuum-packed jams were able to grow at 66–90% of their control rate (air) when sealed

in barrier film with an atmosphere of nitrogen. *Fusarium equiseti* and *F. oxysporum* which caused fermentative spoilage of UHT fruit juices grew at 88–97% of their normal rate. A *Cladosporium* species isolated from the inside of a UHT pack of apple juice was little affected by lack of oxygen, growing at 95–100% when sealed in an atmosphere of nitrogen. *Mucor plumbeus* and *Absidia corymbifera* also grew strongly in nitrogen. The xerophilic fungus *Eurotium repens* grew at 60–90% of the control rate, depending on the growth medium, and the extreme xerophile *Xeromyces bisporus* grew at the same rate in air and in nitrogen (Fig. 4).

#### Effects of Increased Carbon Dioxide Levels

Levels of  $CO_2$  from 4% to 20% can be stimulatory to growth of many fungi in atmospheres containing low levels of  $O_2$  (Wells and Uota 1970; Gibb and Walsh 1980), conditions that may well arise during sealed storage of commodities. However, elevated  $CO_2$ 

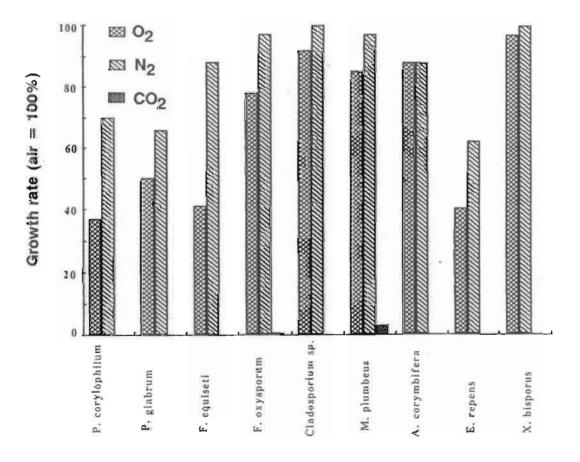


Fig. 4. Growth rates (relative to air) of nine fungi in  $O_2$ ,  $N_2$ , and  $OO_2$ . Fungi were grown in pure culture on Petrislides (Millipore Corp.) sealed inside barrier film containing the appropriate atmosphere, and incubated at 25°C. Growth was measured by radial growth rate of colonies.

concentrations are generally much more effective in controlling fungal growth than oxygen depletion. Thus, atmospheres rich in  $CO_2$  are more likely to prevent mould deterioration of CA stored high moisture commodities than atmospheres of nitrogen with traces of  $O_2$ . Typical insecticidal atmospheres used for grain storage are 1%  $O_2$  in nitrogen and 60%  $CO_2$  40% air (Banks 1981), and while both may be equally effective in controlling insect populations in stored grain, the  $CO_2$ -enriched atmosphere would be more effective in controlling fungal growth in high-moisture commodities.

Atmospheres containing > 50% CO<sub>2</sub> will substantially inhibit growth of most spoilage fungi (Petersen et al. 1956; Wells and Uota 1970) but there is little information in the literature on their actual CO<sub>2</sub> tolerances. Stotzky and Goos (1965) recorded slight growth of *Rhizopus stolonifer*, *Mucor hiemalis*, and a *Trichoderma* species in 100% CO<sub>2</sub>. The same three species grew well in an atmosphere of 50% CO<sub>2</sub>, 45% N<sub>2</sub>, and 5% O<sub>2</sub>. *Fusarium oxysporum* grew in 95% CO<sub>2</sub>, 5%N<sub>2</sub> but not in 95% CO<sub>2</sub>, '5% O<sub>2</sub>. *Paecilomyces lilacinus* did not grow in either of these atmospheres, but grew reasonably well in 50% CO<sub>2</sub>, 45% N<sub>2</sub>, and 5% O<sub>2</sub>.

Magan and Lacey (1984) reported that >15%  $CO_2$  was required to halve the linear growth rate of most of the 14 species of field and storage fungi tested at 0.98–0.90  $a_w$  and 23°C. The species most sensitive to elevated  $CO_2$  concentrations were *Penicillium brevicompactum*, *Aspergillus fumigatus*, *A. nidulans*, and *A. versicolor* (Table 4). However, no upper limits of  $CO_2$  tolerance were determined, as the maximum concentration of  $CO_2$  tested was 15%.

Nine species were tested in our laboratory for their ability to grow in an atmosphere of 97-99%CO<sub>2</sub> with trace amounts of O<sub>2</sub> and N<sub>2</sub>. Only *Fusarium oxysporum* and *Mucor plumbeus* grew, and their growth rates were only 0.5-4% of those in air (Fig. 4).

Wells and Uota (1970) showed that growth of Alternaria alternata, Botrytis cinerea, Rhizopus stolonifer, and Cladosporium herbarum in atmospheres of 10, 20, 30, and 45% CO<sub>2</sub> plus 21% O<sub>2</sub> decreased linearly with increasing CO<sub>2</sub> concentrations and was inhibited about 50% in an atmosphere of 20% CO<sub>2</sub> (Fig. 5). Growth of a *Fusarium* species, cited as *F. roseum* was stimulated at 10% CO<sub>2</sub>, and inhibited 50% at 45% CO<sub>2</sub>

**Table 4.** Concentrations of  $CO_2$  required to halve the linear growth rate of field and storage fungi at 23°C. Data of Magan and Lacey (1984).

	Wat		
	0.98	0.95	0.90
Field fungi			
A. alternata	>15.0	>15.0	>15.0
C. cladosporioides	>15.0	>15.0	>15.0
C. berbarum	13.0	>15.0	>15.0
E. nigrum	>15.0	>15.0	>15.0
F. culmorum	14.0	13.5	>15.0
Storage fungi			
P. brevicompactum	11.5	8.5	15.0
P. aurantiogriseum	4.5*	4.0*	>15.0
P. bordei	>15.0	8.5	9.5
P. piceum	>15.0	>15.0	14.5
P. roquefortii	>15.0	>15.0	4.5
A. candidus	>15.0	>15.0	>15.0
A. fumigatus	>15.0	5.2	2.5
A. nidulans	>15.0	6.5	13.5
A. versicolor	12.0	>15.0	14.5
E. repens	>15.0	>15.0	>15.0

 $^{\circ}$  Stimulation of growth occurred at higher  $\mathrm{CO}_2$  concentrations.

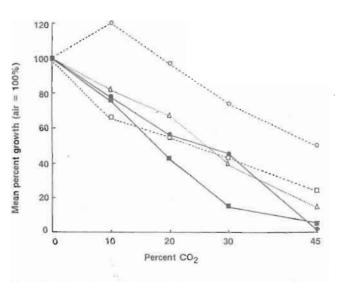


Fig. 5. Growth of five fungi in 21%  $O_2$  with different levels of  $CO_2$ , cultured on liquid media at 19°C. Growth was measured by dry weight of mycelia. Data of Wells and Uota (1970). (O) Fusarium 'roseum'; ( $\Delta$ ) Rhizopus stolonifer; ( $\Box$ ) Alternaria alternata; (•) Botrytis cinerea; (•) Cladosporium berbarum.

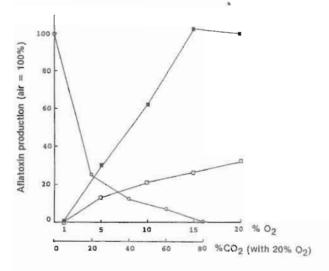
The effects of CO2 concentrations on fungi growing in stored commodities, rather than in pure culture, seem to vary. Landers et al. (1967) and Sanders et al. (1968) reported that growth of A. flavus on high moisture peanuts was inhibited by 80% CO2/20% O2, but Jackson and Press (1967) found no reduction in A. flavus on peanuts stored at 5% m.c. (approximately 0.7 aw) in 82% CO2 in air for 12 months. This perhaps indicates that although 80% CO2 will inhibit growth of A. flavus, conidia of this species are not killed by exposure to high levels of CO2 at low aw. Peterson et al. (1956) reported that Eurotium species survived and grew in wheat stored in 50% CO2/21% O2 and 79% CO2/21% O2. However, there is little evidence that Eurotium species are particularly tolerant of high concentrations of CO2 in pure culture. Magan and Lacey (1984) found that >15% CO2 was required to halve the linear growth rate of E. repens, but this species will not germinate or grow in an atmosphere of 85% CO2 12% N2 and 3% O2 (Hocking, unpublished).

The exact mechanisms of CO<sub>2</sub> inhibition of microbial growth are unknown. It is obvious that it is not simply an oxygen displacement effect. Most studies have been carried out on bacteria, and little is known of the effects on fungi. Research on mechanisms of inhibition of bacterial growth have been summarised by Daniels et al. (1985) as follows: (a) the exclusion of oxygen by replacement with CO<sub>2</sub> may contribute slightly to the overall effect; (b) the ease with which CO<sub>2</sub> penetrates cells may facilitate its chemical effects on the internal metabolism; (c) carbon dioxide is able to produce a rapid acidification of the internal pH of cells with possible ramifications relating to metabolic processes; and (d) carbon dioxide appears to exert an effect on certain enzyme systems, though these effects differ for different species and with differing growth conditions.

# Effects of Gas Mixtures on Mycotoxin Production

## Aflatoxins

A number of studies have investigated the effects of various atmospheres and other environmental conditions on aflatoxin production, both in stored commodities and in pure culture. Landers et al. (1967), investigating aflatoxin production in stored peanuts, reported that aflatoxin production decreased with increasing concentrations of CO<sub>2</sub> from 0.03% (air) to 100%, and that, in general, reducing the O2 concentration also reduced aflatoxin production, particularly from 5% to 1% O2 (Fig. 6). The inhibitory effect of CO2 was greater at 15°C than at 30°C. At 15°C, aflatoxin production in 20% CO2, 5% O2, and 75% N2 was less than 1% of that in air, and was barely detectable in an at-mosphere of 40% CO2, 5% O2, and 55% N2. Sanders et al. (1968) reported similar results in storage experiments with peanuts at reduced a<sub>w</sub> and temperature. They found that aflatoxin levels decreased as any decreased from 0.99 to 0.86. At a constant temperature, an increase in CO<sub>2</sub> concentration caused a decrease in aflatoxin formation, and lowering the temperature also decreased the amount of toxin formed.



**Fig. 6.** Influence of various concentrations of  $O_2$  and  $CO_2$  on aflatoxin production in peanuts with kernel moisture content of 27-30% held at 30°C for 2 weeks. Data of Landers et al. (1967). (O)  $CO_2$  with 20%  $O_2$ ; (I)  $O_2$  with no  $CO_2$ ; (I)  $O_2$  with 20%  $CO_2$ 

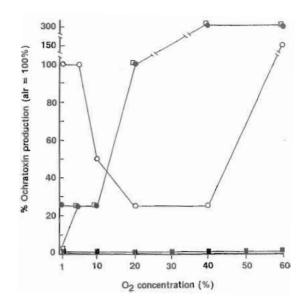
Epstein et al. (1970) studied the effects of controlled atmosphere (10% CO<sub>2</sub>, 1.8% O<sub>2</sub>, and 88.2% N<sub>2</sub>) on aflatoxin production in liquid medium and in inoculated maize at room temperature (which varied from 25 to 35°C) and at temperatures from 29°C to 1°C. At room temperature, *A. flavus* grew well and produced toxin in both air and CA. At 15°C, aflatoxin production, but not growth, was inhibited in CA. Aflatoxin was not produced at 12°C, and there was little growth at this temperature in air and none in CA. The minimum temperature for aflatoxin production varies with strains, but is generally 10-12°C (Northolt et al. 1977).

Wilson and Jay (1975) found that maize inoculated with A. flavus and stored at 27°C for four weeks in three different modified atmospheres accumulated less than 20 µg/kg total aflatoxin compared with up to >1021 µg/kg for the air control. Remoistened maize was more susceptible to aflatoxin production than freshly harvested high moisture maize. Aflatoxin production in moistened (18.5% m.c.) wheat incubated at 32°C for up to 21 days was minimal (<1 µg/kg) in an atmosphere of N<sub>2</sub> compared with 123 µg/kg in air (Fabbri et al. 1980). Clevström et al. (1983) also found that small quantities of aflatoxins were produced when A. flavus was cultured under an atmosphere of nitrogen. and that production increased approximately 15-fold with the addition of B vitamins and a supply of traces of air. Carbon dioxide enrichment hindered aflatoxin formation on a defined medium even in the presence of B vitamins, but small quantities (5 to 15 µg/litre) were formed when formic acid was added.

Carbon monoxide can also suppress growth of *A. flavus* and aflatoxin formation. Buchanan et al. (1985) reported that after growth of *A. flavus* for 32 days in cooked rice medium or raw pistachio nuts in an atmosphere containing 2%  $O_2$  and 10% CO, aflatoxin production was <2% of the production in an atmosphere containing 2%  $O_2$  or air without CO.

#### Other Aspergillus Toxins

Ochratoxin is the only other Aspergillus toxin that has been studied under modified atmospheres. Paster et al. (1983) grew A. ochraceus on solid synthetic medium at 16°C±1°C for 14 days in atmospheres containing various concentrations of O<sub>2</sub> and CO2 (Fig. 7). In atmospheres of 1% and 5% O2without CO2, ochratoxin production was similar to the air control. Increasing the  $O_2$ level up to 40% reduced ochratoxin production by 75%, whereas at 60% O2, ochratoxin production was enhanced. In atmospheres of 10% and 20% CO<sub>2</sub>, ochratoxin production decreased when O2 concentrations were below 20%, and was enhanced when they were 40% or 60%. Ochratoxin production was completely inhibited by 30% or more CO2, regardless of the oxygen concentration. Colony growth was partially inhibited at 60% CO2, and there was no growth in 80% CO<sub>2</sub>.



**Fig. 7.** Ochratoxin production by *Aspergillus ochraceus* grown under modified atmospheres on solid synthetic medium at  $16^{\circ}C\pm1^{\circ}C$  for 14 days. Data of Paster et al. (1983). (O) 0% CO<sub>2</sub>; ( $\bullet$ ) 10% CO<sub>2</sub>; ( $\Box$ ) 20% CO<sub>2</sub>; ( $\Box$ ) 30% CO<sub>2</sub>.

#### **Penicillium**Toxins

The effect of modified atmospheres on growth and toxin production by Penicillium species has not been thoroughly investigated, and there are few reports in the literature. However, in general, it can be assumed that elevated levels of CO2 will inhibit toxin production to some degree. The effect of limiting O2 supplies is less predictable. The effect of modified atmospheres on patulin production by Penicillium patulum (now P. griseofulvum) has been investigated by Paster and Lisker (1985) (Fig. 8). Cultures grown for 7 days in 1% or 5% O2 but no CO2 produced less toxin than the control (1 and 14 mg/40 mL compared with 45 mg/40 mL for the control). In 10% O2 without CO<sub>2</sub> patulin production and mycelial dry weight were similar to the controls. Increasing the O2 content to 60% or 70% decreased patulin production to 20 and 1.3 mg/40 mL respectively. Toxin production was also inhibited when CO<sub>2</sub> concentration was raised to 20% or more in the presence of 20% O2. Spores incubated in 100% CO2 or N2 did not germinate, but grew normally and produced patulin in amounts comparable to the controls when subsequently exposed to air.

Penicillic acid production by *Penicillium* martensii (now *P. aurantiogriseum*) was studied in mould inoculated maize over a

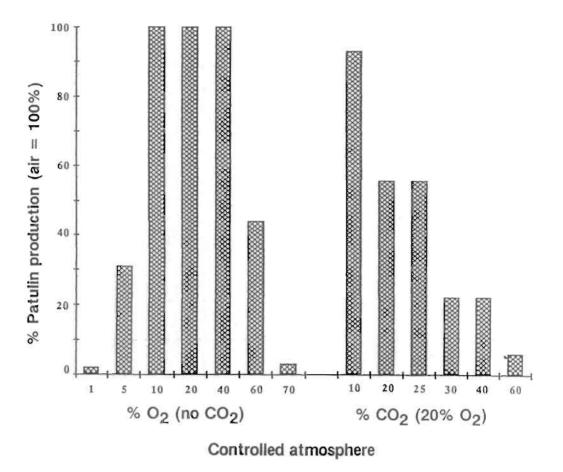


Fig. 8. Effects of controlled atmospheres on patulin production by *Penicillium aurantiogriseum* grown for 7 days in Czapek agar at 26°C. Data of Paster and Lisker (1985)

temperature range of 5° to 20°C in air and in atmospheres containing 20%, 40% or 60%  $CO_2$ , with 20%  $O_2$  (Lillehoj et al. 1972). Penicillic acid production decreased with increasing  $CO_2$ concentration. Toxin production was greatest in air at 5°C, but was completely blocked at this temperature by 20%  $CO_2$ , and by 40%  $CO_2$  at 10°C over a four week incubation period.

### Fusarium Toxins

As with *Penicillium* species, little work has been done on the effects of modified atmospheres on toxin production by *Fusarium* species, although it is known that many *Fusarium* species are tolerant of low O<sub>2</sub> tensions and high CO<sub>2</sub> concentrations.

The effects of MA on production of T-2 toxin by *F. sporotrichioides* has been investigated both in synthetic media (Paster et al. 1986) and in remoistened irradiated maize (Paster and Menasherov, 1988). In the synthetic medium, T-2 production after 7 days at 27°C in an atmosphere of 50%  $CO_2/20\%$   $O_2$  was reduced to about 20% of the air control (Fig. 9). At 60% and 80% CO<sub>2</sub> with 20% O<sub>2</sub>, there was a significant reduction in fungal growth. Toxin production in 80% CO<sub>2</sub> was only 1.1  $\mu$ g/45 mL. When the same strain of *F. sporotrichioides* was grown for 14 days at 26°C±1°C on irradiated maize remoistened to 22% m.c., the production of T–2 toxin was totally inhibited under 60% CO<sub>2</sub>/20% O<sub>2</sub>, and only trace amounts were detected when the gas combination was 40% CO<sub>2</sub>/5% O<sub>2</sub> (Fig. 10). Fungal growth was not inhibited by any of the gas mixtures examined, and the growth rate was identical to that for grains kept under air.

# Implications for CA Storage of Commodities

Storage of commodities in controlled atmospheres containing high (>60%) levels of  $CO_2$ to prevent insect infestation can also inhibit mould growth and mycotoxin production, while atmospheres of nitrogen need to contain <1%  $O_2$  to retard fungal growth. Mycotoxin produc-

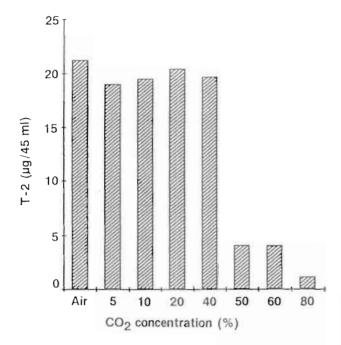


Fig. 9. T–2 toxin production by *Fusarium sporotrichioides* under controlled atmospheres containing various concentrations of  $CO_2$  in 20%  $O_2$ . Cultures were grown on potato dextrose agar for 7 days at 27°C. Data of Paster et al. (1986)

tion is more sensitive than fungal growth to CA conditions, but may still occur if other conditions (temperature and  $a_w$ ) are favourable.

Fungal deterioration cannot be completely prevented in high moisture commodities ( $a_w$ between about 0.90 and 0.80) by CA storage, as some fungi, particularly some *Fusarium*, *Mucor* and *Aspergillus* species, are tolerant of levels of 60–80% CO<sub>2</sub>. Yeasts and yeast-like fungi can also develop in CA stored high moisture commodities, causing rancidity and off odours. At very high moisture levels, above 0.90  $a_w$ , lactic acid bacteria may develop, irrespective of the concentrations of CO<sub>2</sub> or O<sub>2</sub> used in the storage atmosphere.

## References

- Banks, H.J. 1981. Effects of controlled atmosphere storage on grain quality: a review. Food Technology in Australia, 33, 337–340.
- Bottomley, R.A., Christensen, C.M., and Geddes, W.F. 1950. Grain storage studies IX. The influence of various temperatures, humidities, and oxygen concentrations on mold growth and biochemical changes in stored yellow corn. Cereal Chemistry, 27, 271–296.

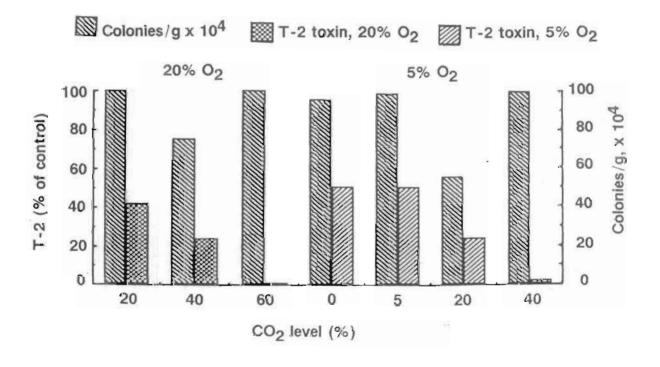


Fig. 10. Effects of various levels of  $CO_2$  and  $O_2$  on colony counts of *Fusarium sporotrichioides* and T-2 toxin production in maize stored under modified atmospheres at 26°C±1°C for 14 days. Data of Paster and Menasherov (1988)

- uchanan, J.R., Sommer, N.F., and Fortlage, R.J. 1985. Aflatoxin suppression by modified atmospheres containing carbon monoxide. Journal of the American Society for Horticultural Science, 110, 638–641.
- levström, G., Ljunggren H., Tegelström, S., and Tideman, K. 1983. Production of aflatoxin by an *Aspergillus flavus* isolate cultured under limited oxygen supply. Applied and Environmental Microbiology, 46, 400–405.
- aniels, J.A., Krishnamurthi, R., and Rizvi, S.S.H. 1985. A review of effects of carbon dioxide on microbial growth and food quality. Journal of Food Protection, 48, 532–537.
- Maggio, D., Shejbal, J., and Rambelli, A. 1976. Studio della sisterriactica della flora fungina in frumento a diversa umidit conservato in atmosfera controlla. Informatore Fitopatologico, 26, 11–18.
- pstein, E., Steinberg, M.P., Nelson, A.I., and Wei, L. S. 1970. Aflatoxin production as affected by environmental conditions. Journal of Food Science, 35, 389–391.
- abbri, A.A., Fanelli, C., Serafini, M., Di Maggio, D., and Pirazzi, R. 1980. Aflatoxin production on wheat seed stored in air and nitrogen. Transactions of the British Mycological Society, 74, 197–199.
- ollstad, M.N. 1966. Mycelial growth rate and sporulation of *Alternaria tenuis*, *Botrytis cinerea*, *Cladosporium berbarum* and *Rhizopus stolonifer* in low–oxygen atmosphere. Phytopathology, 56, 1098–1099.
- Hibb, E., and Walsh, J.H. 1980. Effect of nutritional factors and carbon dioxide on growth of *Fusarium moniliforme* and other fungi in reduced oxygen concentrations. Transactions of the British Mycological Society, 74, 111–118.
- Junner, H.B., and Alexander, M. 1964. Anaerobic growth of *Fusarium oxysporum*. Journal of Bacteriology, 87, 1309–1316.
- Iesseltine, C.W., Featherstone, C.L., Lombard, G.L., and Dowell, V.R. 1985. Anaerobic growth of molds isolated from fermentation starters used for foods in Asian countries. Mycologia, 77, 390–400.
- ackson, C.R., and Press, A.F. 1967. Changes in mycoflora of peanuts stored at temperatures in air or high concentrations of nitrogen or carbon dioxide. Oleagineux, 22, 165–168.
- anders, K.E., Davis, N.D., and Diener, U.L. 1967. Influence of atmospheric gases on aflatoxin production by *Aspergillus flavus* in peanuts. Phytopathology, 57, 1086–1090.
- illehoj, E.B., Milburn, M.S., and Ciegler, A. 1972. Control of *Penicillium martensii* development and penicillic acid production by atmospheric gases and temperature. Applied Microbiology, 24, 198– 201.
- Aagan, N., and Lacey, J. 1984. Effects of gas composition and water activity on growth of field and storage fungi and their interactions. Transactions of the British Mycological Society, 82, 305–314.

- Miller, D.D., and Golding, N.S. 1949. The gas requirements of molds. V. The minimum oxygen requirements for normal growth and for germination of six mold cultures. Journal of Dairy Science, 32, 101–110.
- Northolt, M.D., van Egmond, H.P., and Paulsch, W.E. 1977. Differences between Aspergillus flavus strains in growth and aflatoxin B1 production in relation to water activity and temperature. Journal of Food Protection, 40, 778–781.
- Paster, N., and Lisker, N. 1985. Effects of controlled atmospheres on *Penicillium patulum* growth and patulin production. In: Lacey, J. ed., Trichothecenes and other mycotoxins, New York, John Wiley and Sons, 233–241.
- Paster, N., and Menasherov, M. 1988. Inhibition of T– 2 toxin production on high-moisture corn kernels by modified atmospheres. Applied and Environmental Microbiology, 54, 540–543.
- Paster, N., Barkai–Golan, R., and Calderon, M. 1986. Control of T–2 toxin production using atmospheric gases. Journal of Food Protection, 49, 615–617.
- Paster, N., Lisker, N., and Chet, I. 1983. Ochratoxin production by *Aspergillus ochraceus* Wilhelm grown under controlled atmosphere. Applied and Environmental Microbiology, 45, 1136–1139.
- Petersen, A., Schlegel, V., Hummel, B., Cuendet,L.S., Geddes, W.F., and Christensen, C.M. 1956. Grain storage studies. XXII. Influence of oxygen and carbon dioxide concentrations on mold growth and deterioration. Cereal Chemistry, 33, 53-66.
- Richard-Molard, D., Diawarra, B., and Gahagnier, B. 1986. Susceptibility of cereal microflora to oxygen deficiency and carbon dioxide concentration. In: Donahaye, E., and Navarro, S. ed., Proceedings of the fourth international working conference on stored-product protection. Israel, Agricultural Research Organization, 85–92.
- Sanders, T.H., Davis, N.D., and Diener, U.L. 1968. Effect of carbon dioxide, temperature, and relative humidity on production of aflatoxins in peanuts. Journal of the American Oil Chemists' Society, 45, 683–685.
- Shejbal, J., and Di Maggio, D. 1976. Preservation of wheat and barley in nitrogen. Mededelingen van de Faculteit Landbouwwetenschappen Rijksuniversiteit Gent, 41, 595-606B.
- Stotzky, G., and Goos, R.d. 1965. Effect of high CO<sub>2</sub> and low O<sub>2</sub> tensions on the soil microbiota. Canadian Journal of Microbiology, 11, 853–868.
- Tabak, H.H., and Cook, W.B. 1968. Growth and metabolism of fungi in an atmosphere of nitrogen. Mycologia, 60, 115–140.
- Vayssiére, P. 1948. Hermetic storage, the process of the future for the conservation of foodstuffs. In: Easter, S. S. ed., Preservation of grains in storage. Food and Agriculture Organization, Agriculture Studies No. 2, 115–122.

- Walsh, J.H. 1972. Growth and deteriorative ability of fungi at low oxygen tensions. In: Walters, A. H., and Huenck van der Plas, E. H. ed., Biodeteriorations of Material Volume 2. London, Applied Science Publishers, 152–160.
- Wells, J.M., and Uota, M. 1970. Germination and growth of five fungi in low-oxygen and highcarbon dioxide atmospheres. Phytopathology, 60, 50-53.
- Wilson, D.M., and Jay, E. 1975. Influence of modified atmosphere storage on aflatoxin production in high moisture corn. Applied Microbiology, 29, 224–228.
- Wilson, D.M., Huang, L.H., and Jay, E. 1975. Survival of Aspergillus flavus and Fusarium moniliforme in high-moisture corn stored under modified atmospheres. Applied Microbiology, 30, 592–595.
- Wilson, D.M., Jay, E., Hale, O.M., and Huang, L.H. 1977. Controlled atmosphere storage of highmoisture corn and peanuts to control aflatoxin production. Annales de Technologie Agricole, 26, 339–342.
- Wilson, D.M., Jay, E., and Hill, R.A. 1985. Microflora changes in peanuts (groundnuts) stored under modified atmospheres. Journal of Stored Products Research, 21, 47–52.
- Yanai, S., Ishitani, T., and Kojo, T. 1980. The effects of low-oxygen atmospheres on the growth of fungi. Nippon Shokuhin Kogyo Gakkai-Shi, 27, 20-24.